

# **Kitchens – Type B Units**

This Tip Sheet reflects code requirements of the 2021 International Building Code (IBC) and International Code Council A117.1-2017 with Washington State Amendments.

## SAMPLE KITCHEN LAYOUT

This is a sample of a pass-through kitchen layout for a residential Type B unit. Compliance with the following code provisions shall be documented on plans submitted for permit.

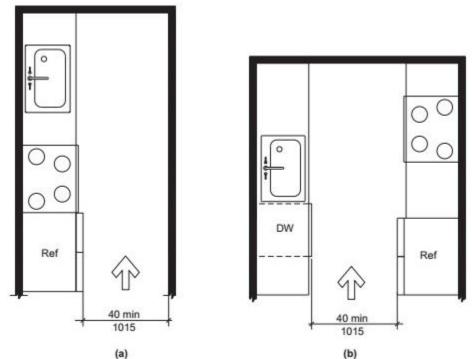


Figure 1: Minimum Kitchen Clearance in Type B Units (from A117.1-2017 Commentary)

### **CLEARANCES**

- □ The **clearance** between all opposing base cabinets, countertops, appliances, or walls within kitchen work areas shall be:
  - 40 inches minimum for pass-through style kitchens. (A117.1 1104.12.1.1)
  - 60 inches minimum for U-shaped kitchens. (A117.1 1104.12.1.2) Exception: The clearance may be reduced to 40 inches when there is an island, and it complies with A117.1 1104.12.1.1.

These measurements do not include cabinet/appliance handles.



### CLEAR FLOOR SPACE

□ The clear floor space shall be **30 inches by 48 inches**. (A117.1 1104.12.2, A117.1 1104.1.1)

#### Sinks

A clear floor space shall be positioned for a **parallel** approach to the sink. The clear floor space shall be centered on the sink bowl. (A117.1 1104.12.2.1) Exception: A clear floor space may be positioned for a **forward** approach when it complies with requirements under A117.1 1103.12.4.1, Exception 3.

#### **Dishwashers, Ovens, and Trash Compactors**

MyBuildingPerm

 □ A clear floor space positioned for either a **parallel** or a **forward** approach shall be provided. (A117.1 1104.12.2.2, A117.1 1104.12.2.4, A117.1 1104.12.2.6) The dishwasher and/or oven door in the open position shall not obstruct the clear floor space for those appliances.

#### Cooktops

- □ A clear floor space positioned for either a **parallel** or a **forward** approach shall be provided. (A117.1 1104.12.2.3.1)
- □ When a **forward** approach is provided, **knee and toe clearance** complying with A117.1 306 shall be provided. The underside of the cooktop shall be insulated or otherwise configured to prevent burns, abrasions, or electrical shock. (A117.1 1104.12.2.3.2)
- □ When **parallel** approach is provided, it shall be **centered** on the appliance. (A117.1 1104.12.2.3.3)

#### **Refrigerators/Freezers**

- □ A clear floor space positioned for either a **parallel** or a **forward** approach shall be provided. (A117.1 1104.12.2.5.1)
- Where a clear floor space is provided for a **forward** approach, the centerline of the clear floor space shall be offset **15 inches** maximum from the centerline of the appliance. (A117.1 1104.12.2.5.2)
- Where a clear floor space is provided for a **parallel** approach, the centerline of the clear floor space shall be offset **24 inches** maximum from the centerline of the appliance. (A117.1 1104.12.2.5.3)



### **OPERABLE PARTS**

- □ In a kitchen where **two or more** receptacle outlets are provided above a length of countertop that is **uninterrupted** by a sink or appliance, **only one** receptacle outlet shall be required to comply. (A117.1 1104.9, Exception 2)
- In a kitchen where a clear floor space for a parallel approach cannot be located at a countertop in a corner between appliances, receptacle outlets over the countertop shall not be required to comply provided that the countertop does not exceed 9 square feet. (A117.1 1104.9, Exception 3)
- □ Within kitchens, lighting controls, electrical switches and receptacle outlets are permitted to be located over cabinets with counter tops **36 inches maximum in height** and **25-1/2 inches maximum in depth**. (A117.1 1104.9, Exception 11)

#### **KNEE AND TOE CLERANCES**

Knee and toe clearances are often a "package deal." Provisions for minimums and maximums for both knee and toe clearances must be addressed when looking for adequate clearance under a plumbing fixture or a kitchen appliance. Refer to the figures that follow for basic requirements.

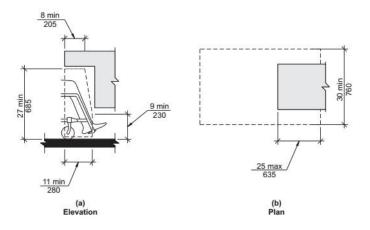


Figure 2: Knee Clearance (from A117.1-2017 Commentary)

MyBuildingPermit.com

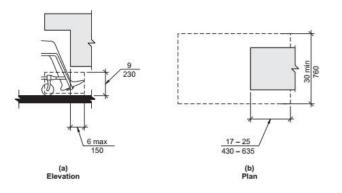


Figure 2: Knee Clearance (from A117.1-2017 Commentary)

